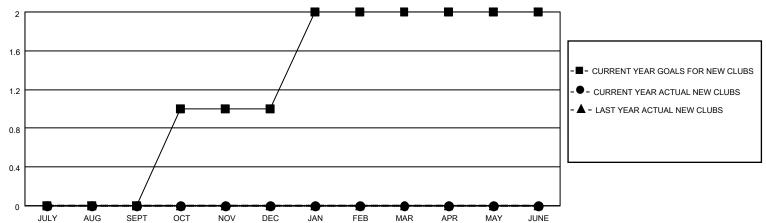
MONTHLY MEMBERSHIP PROGRESS REPORT

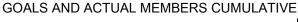
LOCATION CALIFORNIA

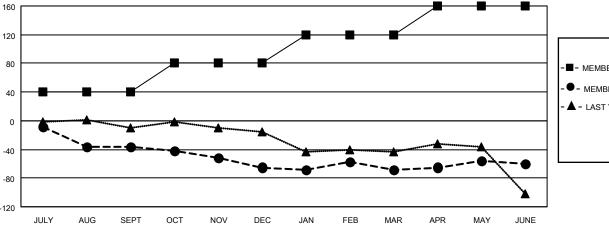
District 4 A2

Clubs RESULTS FOR 2020-2021				Members RESULTS FOR 2020-2021			
JULY/AUG/SEPT	0	0	1	JULY/AUG/SEPT	40	24	58
OCT/NOV/DEC	1	0	0	OCT/NOV/DEC	40	17	42
JAN/FEB/MAR	1	0	0	JAN/FEB/MAR	40	65	66
APR/MAY/JUNE	0	0	0	APR/MAY/JUNE	40	63	53

GOALS AND ACTUAL NEW CLUBS CUMULATIVE







-	MEMBER	GROWTH	NET	GOAL

- MEMBER GROWTH ACTUAL

▲ - LAST YEAR MEMBERSHIP ACTUAL

Results as of: 6/30/2021

DROPPED CLUBS: 1	
DROPPED MEMBERS	
DECEASED	23
CLUB CANCELLED	9
OTHER	187
TOTAL	219

31 CLUBS OF 62 ADDED 1 OR MORE	GENDER DISTRIBUTION		
NEW MEMBERS	MALE FEMALE	1,206 (70.82%) 497 (29.18%)	
CLICK HERE FOR CUMULATIVE	TOTAL FAMILY U	NIT MEMBERS	255
MEMBERSHIP DATA	<i></i>		121

DUES

FAMILY MEMBERS PAYING HALF

134